Dynamic Clustering for Multi-View Cluster

¹ N.Rohini Krishna Sai, ² T.Subba Rao

Abstract: Comparability between a couple of articles could be characterized either expressly or certainly. In this paper, we present a novel multi-perspective based likeness measure and two related bunching systems. The real distinction between a conventional disparity/likeness measure and our own is that the previous uses just a solitary perspective, which is the root, while the recent uses numerous diverse perspectives, which are items accepted to not be in the same group with the two articles being measured. Utilizing numerous perspectives, more instructive appraisal of likeness could be attained. A novel multi-perspective based similitude measure and two related grouping routines are proposed. The principle distinction of the novel system from the current one is that it utilizes just single perspective point for grouping also where as in Multi-Viewpoint Based Similarity Measure utilizes numerous diverse perspectives, which are items and are expected to not be in the same group with two articles being measured. Utilizing numerous perspectives, more enlightening appraisal of likeness could be attained. The two articles to be measured must be in the same group, while the focuses from where to create this estimation must be outside of the bunch. This is called as Multi-viewpoint-based Similarity, or MVS. In view of this novel system two measure capacities are proposed for report bunching. We contrasted this

bunching calculation and different measures so as to confirm the execution of multi-viewpoint bunching.

Index Terms: Multi-View Clustering, Clustering, Single representation.

I. INTRODUCTION

Grouping is a standout amongst the most fascinating and imperative subjects in information mining. The point of bunching is to discover inherent structures in information, and arrange them into serious subgroups for further study and investigation. There have been numerous grouping calculations distributed consistently. They might be proposed for extremely different exploration fields, and created utilizing completely distinctive methods and methodologies. It is the most often utilized partitioned bunching calculation in practice. An alternate late investigative exchange states that k-means is the most loved calculation that professionals in the related fields decide to utilize.

¹Mtech, CHALAPATHI INSTITUE OF ENGINEERING AND TECHNOLOGY, CHALAPATHI NAGAR, LAM, GUNTUR, AP, INDIA.

²Assistant Professor, CHALAPATHI INSTITUE OF ENGINEERING AND TECHNOLOGY, CHALAPATHI NAGAR, LAM, GUNTUR, AP, INDIA.

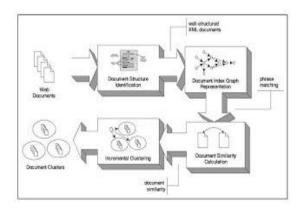


Figure 1: Data clustering analysis.

Unnecessary to say, k-implies has more than a couple of fundamental is advantages, for example, affectability to introduction and to bunch size, and its execution might be more awful than other state-ofthe-symbolization calculations in numerous spaces. Regardless that. its effortlessness. understandability and adaptability are the purposes behind its huge fame. A calculation with satisfactory execution and ease of use in the majority of application situations could be desirable over unified with better execution in a few cases however restricted use due to high intricacy. The way of likeness measure plays a extremely vital part in the achievement or disappointment of a bunching system. Our first target is to determine a novel system for measuring closeness between information questions in inadequate and high-dimensional area, especially content reports. From the proposed closeness measure, we then detail new bunching paradigm works and present their separate bunching calculations, which are quick and adaptable like kmeans, however are additionally fit for giving top notch and steady execution.

II. BACKGROUND WORK

Each one record in a corpus compares to a m-dimensional vector d, where m is the aggregate number of terms that the record corpus has. Record vectors are regularly subjected to some weighting plans, for example, the standard Term Recurrence Inverse Document Frequency (TF-IDF), and standardized to have unit length. The rule meaning of grouping is to mastermind information objects into particular groups such that the intra-bunch closeness and in addition the between bunch difference is amplified. The issue detailing itself intimates that some manifestations of estimation are required to focus such closeness or disparity.

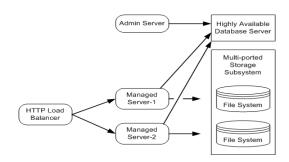


Figure 2: Data management operations in multi-dimensional.

The target of k-means is to minimize the Euclidean separation between objects of a bunch and that group's centroid. On the other hand for information in a scanty and high-dimensional space, for example, that in record grouping, cosine likeness is all the more broadly utilized. It is additionally a well known likeness score in content mining and data recovery. Hypothetical dissection and exact cases demonstrate that MVS is possibly more suitable for content records than the well known cosine comparability. In light of MVS, two standard

capacities, IR and IV , and their separate grouping calculations, MVSC-IR and MVSC-IV , have been presented.

III. MULTI-VIEWPOINT BASED SIMILARITY

The cosine similarity can be expressed in the following form without changing its meaning:

 $Sim(d_i, d_i) = cos(d_i-0, d_i-0) = (d_i-0)_t(d_i-0)$ where 0 is vector 0 that represents the origin point. The likeness between two records di and di is dead set w.r.t. the point between the two focuses when looking from the starting point. To build another idea of similitude, it is conceivable to utilize more than only one perspective. We might have a more correct appraisal of how close or far off a couple of focuses are, whether we take a gander at them from numerous diverse perspectives. From a third point dh, the headings and separations to di and di are shown separately by the distinction vectors (di – dh) and (di - dh). An assumption of bunch participations has been made preceding the measure. The two articles to be measured must be in the same bunch, while the indicates from where make this estimation must be outside of the group. We call this proposal the Multi-Viewpoint based Similarity, or MVS. From this point onwards, we will indicate the proposed comparability measure between two record vectors di and di by Mvs(di, dj |di, dj∈sr), or incidentally Mvs(di, dj) for short.

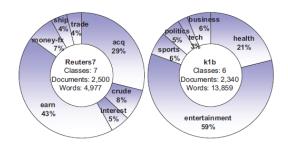


Figure 3: Characteristics of the Willing process in clustering.

Two true record datasets are utilized as samples in this legitimacy test. The primary is reuters7, a subset of the celebrated gathering, Reuters-21578 Distribution 1.0, of Reuter's newswire articles1. Reuters-21578 is one of the most broadly utilized test gathering for content arrangement. In our legitimacy test, we chose 2,500 records from the biggest 7 classes: "acq", "rough", "engage", "win", "cash fx", "ship" and "exchange" to structure reuters7. A percentage of the reports may show up in more than one classification. The second dataset is k1b, an accumulation of 2,340 website pages from the Yahoo! subject progressive system, including 6 points: "wellbeing", "diversion", "sport", "legislative issues", "tech" and "business". The two datasets were preprocessed by top-word evacuation and stemming. Also, we uprooted words that show up in under two records or more than 99.5% of the aggregate number of archives. At last, the archives were weighted by TF-IDF and standardized to unit vector representation.

IV. PROPOSED METHODOLOGY

Information Preprocessing

In this module the preprocessing of database is carried out. Preprocessing is the stage to uproot stop words, stemming and ID of special words in report. ID of special words in the report is essential for grouping of report with similitude measure. Also after that we uproot the stop words that is the non instructive word for instance the, end, have, more and so on. We have to kill those stop words for discovering such likeness between records. calculation procedure is a of phonetic standardization, in which the variation types of a saying are decreased to a typical structure, for instance,

- · Removal of addition to create word stem
- Grouping words
- Increase the importance

Case: association, associations, connective associate (root word). Multi perspective point Based Similarity measure count (MVS) The cosine closeness, could be communicated in the emulating structure without transforming its importance where 0 is vector 0 that speaks to the ginning point. As indicated by this equation, the measure takes 0 as one and just reference.

V. EXPERIMENTAL EVALUATION

The accompanying grouping routines:

Spkmeans: round k-implies

• rmvsc-IR: refinement of Spkmeans by MVSC-IR

• rmvsc-IV : refinement of Spkmeans by MVSC-IV

• MVSC-IR: typical MVSC utilizing foundation IR

 MVSC-IV: typical MVSC utilizing foundation IV also two new archive grouping methodologies that do not utilize any specific type of comparability measure: • NMF: Non-negative Matrix Factorization system • NMF-NCW: Normalized Cut Weighted NMF were included in the execution correlation. At the point when utilized as a refinement for Spkmeans, the calculations. rmvsc-IR and rmvsc-IV worked specifically on the yield result of Spkmeans.

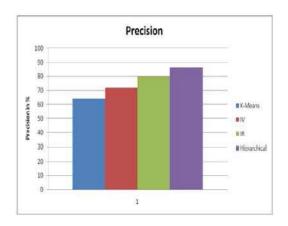


Figure 4: Comparison results of the processing of multi-view clustering reports.

The group chore delivered by Spkmeans was utilized as introduction for both rmvscir what's more rmvsc-IV . We additionally explored the execution of the first MVSC-IR and MVSC-IV further on the new datasets. Additionally, it would be intriguing to perceive how they and their Spkmeans-introduced forms toll against one another, the quality in strong and underlined is the best among the results returned by the calculations, while the esteem in strong just is the second to best. From the tables, a few perceptions could be made. Firstly, MVSC-IR and

MVSC-IV keep on showing they are great bunching calculations by beating different techniques regularly.

They are dependably the best in every experiment of Tdt2. The second perception, which is likewise the fundamental goal of this observational study, is that by applying MVSC to refine the yield of circular k-means, grouping results are enhanced fundamentally. Both rmvsc-IR what's more rmvsc-IV lead to higher Nmis and Accuracies than Spkmeans in all the cases.



Figure 5: Comparison results of the accuracy in data clusters.

There are just a little number of cases in the two tables that rmvsc could be discovered superior to MVSC. This sensation, nonetheless, is justifiable. Given a neighborhood ideal result returned by circular k-implies, rmvsc calculations as a refinement technique would be obliged by this neighborhood ideal itself and, thus, their hunt space may be confined. The first MVSC calculations, then again, are not subjected to this obligation, and can take after the hunt trajectory of their target capacity from the starting. Thus, while execution change in the wake of refining circular k-implies' result by MVSC

demonstrates the fittingness of MVS and its model capacities for report bunching, this perception indeed just reaffirms its potential.

VI. CONCLUSION

In this paper propose a Multi perspective pointbased Similarity measuring system, named MVS. The Theoretical dissection what's more exact illustrations speaks to that MVS is likely more strong for records than the acclaimed cosine likeness. Two measure capacities, IR and IV and the comparing grouping calculations MVSC-IR and MVSC-IV have been presented in this paper. The proposed calculations MVSC-IR and MVSC-IV demonstrates that they could manage the cost of essentially praiseworthy grouping execution ,when contrasted state-of-the-craftsmanship strategies that utilize unique routines for likeness measure on a substantial number of report hid by different appraisal information sets measurements. The primary part of our paper is to present the essential idea of likeness measure from numerous perspectives. Further the proposed basis capacities for various leveled bunching calculations would additionally be achievable for applications .At last we have demonstrated the application of MVS and its bunching calculations for content information.

VII.REFERENCES

[1] "Clustering with Multi-Viewpoint based Similarity Measure", Duc Thang Nguyen, Lihui Chen, IEEE TRANSACTIONS ON KNOWLEDGE AND DATA ENGINEERING, VOL. XX, NO. YY, 2011.

- [2] X. Wu, V. Kumar, J. Ross Quinlan, J. Ghosh, Q. Yang, H. Motoda, G. J. McLachlan, A. Ng, B. Liu, P. S. Yu, Z.-H. Zhou, M. Steinbach, D. J. Hand, and D. Steinberg, "Top 10 algorithms in data mining," *Knowl. Inf. Syst.*, vol. 14, no. 1, pp. 1–37, 2007.
- [3] I. Guyon, U. von Luxburg, and R. C. Williamson, "Clustering: Science or Art?" *NIPS'09 Workshop on Clustering Theory*, 2009.
- [4] C. D. Manning, P. Raghavan, and H. Sch "utze, An Introduction toInformation Retrieval. Press, Cambridge U., 2009.
- [5] C. Ding, X. He, H. Zha, M. Gu, and H. Simon, "A min-max cut algorithm for graph partitioning and data clustering," in *IEEE ICDM*, 2001, pp. 107–114.
- [6] D. Ienco, R.G. Pensa, and R. Meo, "Context-Based Distance Learning for Categorical Data Clustering," Proc. Eighth Int'l Symp. Intelligent Data Analysis(IDA), pp. 83-94, 2009.
- [7] H. Chim and X. Deng, "Efficient Phrase-Based Document Similarity for Clustering," IEEE Trans. Knowledge and Data Eng.,vol. 20, no. 9, pp. 1217-1229, Sept. 2008.
- [8] M. Pelillo, "What is a cluster? Perspectives from game theory," in *Proc. of the NIPS Workshop on Clustering Theory*, 2009.
- [9] D. Lee and J. Lee, "Dynamic dissimilarity measure for support based clustering," *IEEE Trans. on Knowl. and Data Eng.*, vol. 22, no. 6, pp. 900–905, 2010.